

INSPIR ATION BOOK



Spark your creativity with these stunning Sundance® spa installation ideas.

Utilizing proper placement, your spa has the potential to transform your outdoor living space and completely rejuvenate your backyard.








Patio and deck installations are a good option when privacy is not an issue.


This also makes your spa easy to get to even in extreme weather, making relaxation available to you and your family year-round.












your spa is special show it off








Use an umbrella or gazebo to protect yourself and your spa from the sweltering sun.











Leave some space around your spa to give you room to throw parties and festivities.















Don' let the cold get in the way of total relaxation.

















Place your spa inside your garden or under structures to add some flair and allow you to enjoy your spa without having to worry about the elements.












Plants and screens can provide additional privacy, allowing you to completely disconnect from the outside world during moments you spend in your spa.









Escape from the pressures of daily life right from the comfort of your own backyard.

Whether your spa is vaulted into the ground or enclosed indoors, Sundance® spas can renew your backyard and transform it into a haven that you, your family and friends can enjoy for years to come.



ADDITIONS THAT WILL INVIGORATE YOUR SPA

- Speakers
- Exterior Seating
- Additional Lighting
- Coordinating Steps
- Coordinating Hot Tub Cover









